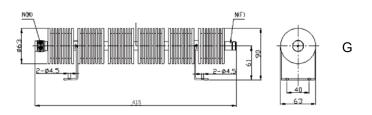


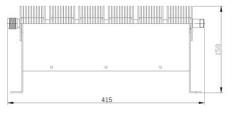
Coaxial fixed attenuators are used in absorbing energy of transmission line, expanding power range and controlling power level, they are also used in accurately measuring power or spectrum of RF microwave transmitters accompany with small power meter, comprehensive tester or spectrum analyzer.

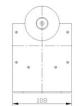
N serial coaxial fixed attenuators' average power from 10W-10KW, frequency range from DC-26.5GHz and feature wide frequency band, low VSWR, flatness attenuation value, excellent capacity in anti-pulse and anti-burnout.











GF

MECHANICAL SPECIFICATIONS					
Connectors	Brass Nickel Plated				
Male Pin	Brass Gold Plated				
Female Pin	Beryllium Copper Gold Plated				
Housing	Aluminum, Black Anodize				
Temp Range	-55° C ~ +125° C				
Dimensions	G:415×63×90mm(with shelf)				
	GF:415×108×158mm(with fan)				
Weight	G:1.3Kg;GF:2.5Kg				

RoHS Compliant: Yes

## **ELECTRICAL SPECIFICATIONS**

Model	Frequency		N4 \ /C\A/D				
Number	Range(GHz)	10	20	30	40	50	Max VSWR
SAT27B250XX12G	DC-12.4	-1.5/+2.5	±2.5	±2.0	±2.0	±2.0	1.40
SAT27B250XX18G	DC-18	-2.5/+4.0	-2.5/+5.0	-2.0/+3.5	-2.0/+3.5	-2.0/+3.0	1.55

Note: XX refer to attenuation value in dB

**NOMINAL IMPEDANCE:** 50Ω

AVERAGE POWER: 250W average to 25°C ambient temperature, derated linearly to 25W @ 125°C

PEAK POWER: 1KW (5µs pulse width with 10% duty cycle)

**CONNECTOR TYPE:** N

## Notes:

- 1. Dimensions Tolerance ±5%
- 2. Custom designs available for other special attenuation value & accuracy.